Validation of next generation microbial colony pickers using fluorescence in a complete workflow solution

Anna Phillips*, Andrea Gough†, Alasdair Robertson*, Sean McDonald*, Lee von Landau*, Steve Game* & Chris Mann* Molecular Devices LLC, 1311 Orleans Dr, Sunnyvale, CA 94089

†Corresponding author: andrea.gough@moldev.com

*Affiliated or employees at the time of publication drafting but no longer affiliated with Molecular Devices, LLC

Introduction

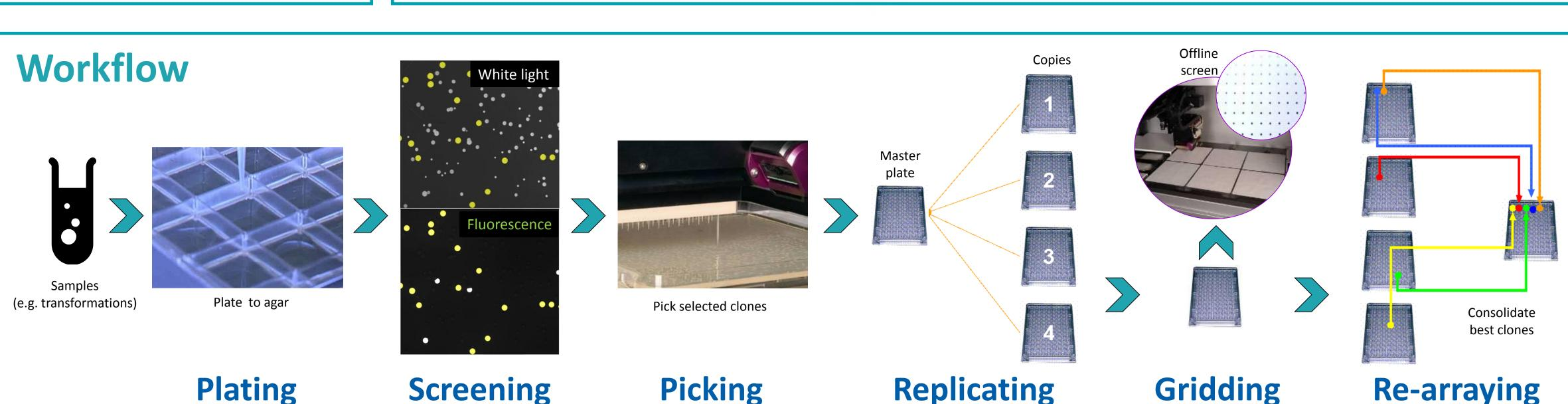
The new QPix 400 series of microbial colony pickers has been developed and validated to meet the greater needs of today's researchers. New features include:

- Selective screening for rare clones using multi-channel fluorescence
- Intuitive software to permit use of platforms by anyone in the lab
- Automatic agar height sensor for gentle, accurate picking
- Data tracking of specific clones through the entire workflow
- Greater flexibility of plate combinations and increased capacity for re-arraying and replicating




Applications

- Protein engineering and enzyme evolution
- Protein expression and transformation
- Biofuels and renewable chemicals research
- Phage display
- Metagenomics
- Clone management and library screening




Plating

- Plates samples, e.g. transformations
- QPix 460 only





Automatic sample pipetting



Screening

- Selectively screen by
 - o colony characteristics, e.g. size, shape, proximity
 - fluorescent expression of proteins, lipids, etc
- Review entire source plate or tray in a single view






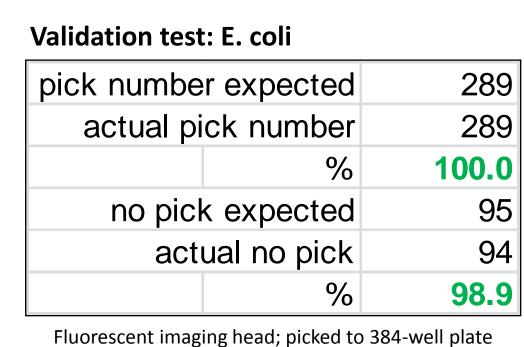
Fluorescent composite image

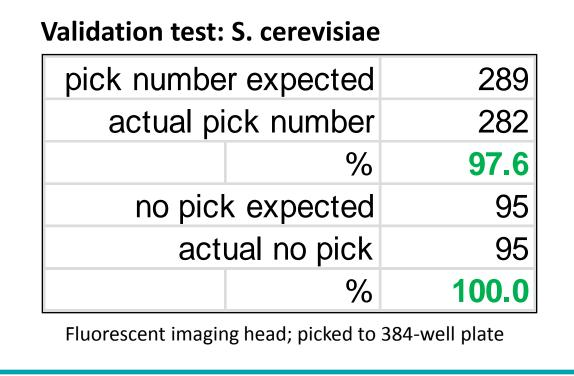
Picking

- Standard picking: collect clones from one heterogeneous population
- Regional picking: collect clones from many different samples up to 48 samples per QTray



Regional picking from 48-sector QTray

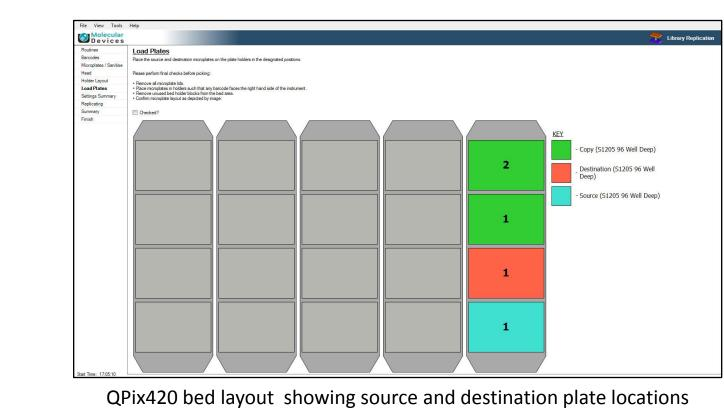


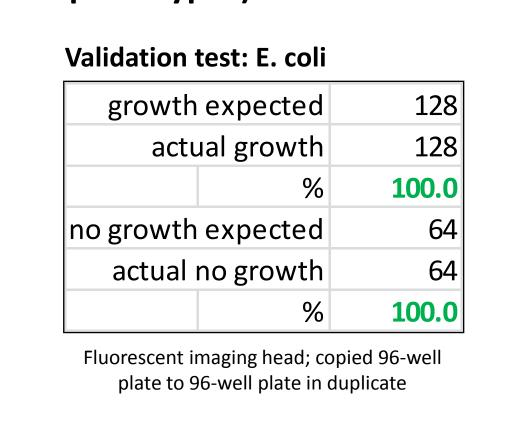


Replicating

Make direct copies of plates (to same or different plate types)


White light composite image



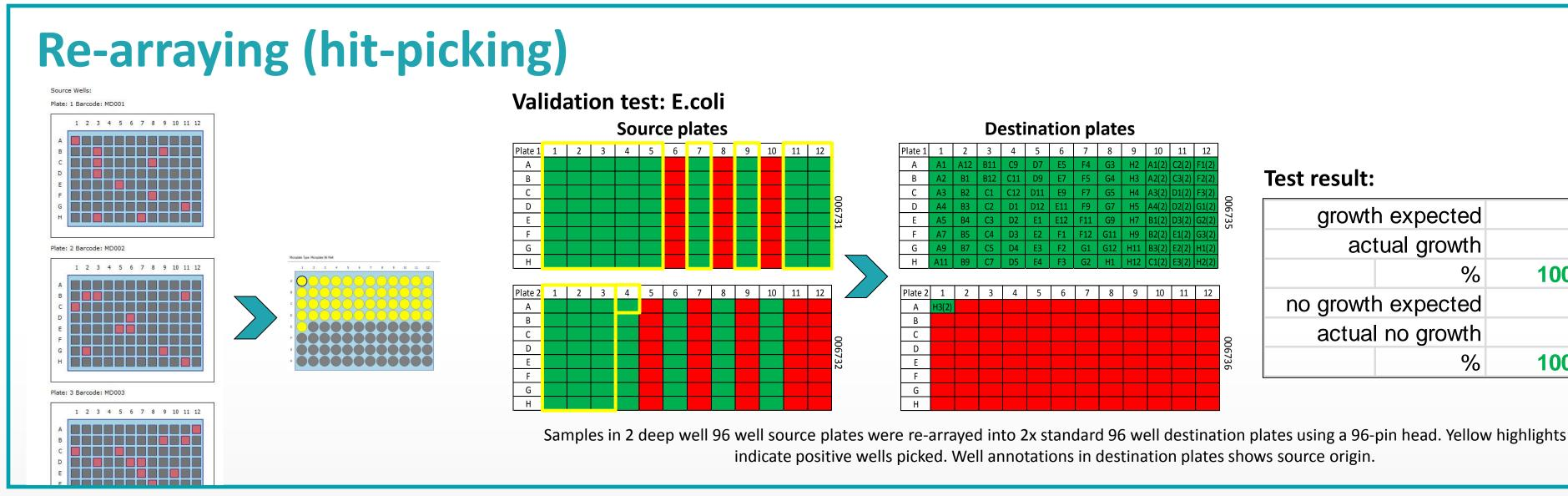


Gridding

- Array samples onto agar or membrane filters for offline screening, hybridization or blotting
- Compatible with microbes, phage, DNA, PCR products or proteins



colonies. Red lines indicate grid zones. Part of QTray shown.



Summary

- World's first range of microbial colony pickers with fluorescence-based screening capability
- QPix 400 series provides automated solutions for each step of the workflow
- Designed with intuitive, easy to learn software for use by everyone in the lab
- Validated for high rates of success and fidelity at each process